

Member How-to Document

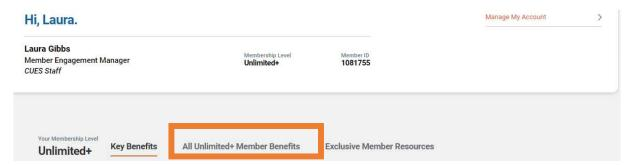
Accessing Survey Reports

Purpose: Either you have an Unlimited+ membership or you have purchased a survey and you've been given access to the survey report. This process will walk you through accessing the report.

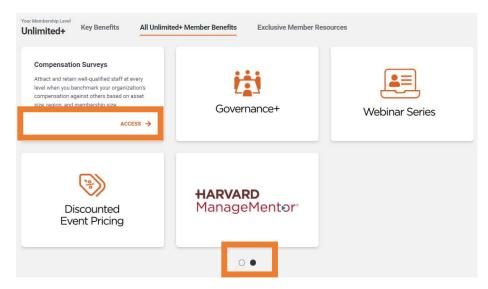
*Reports are pulled as needed; they are not sent to members.

Process:

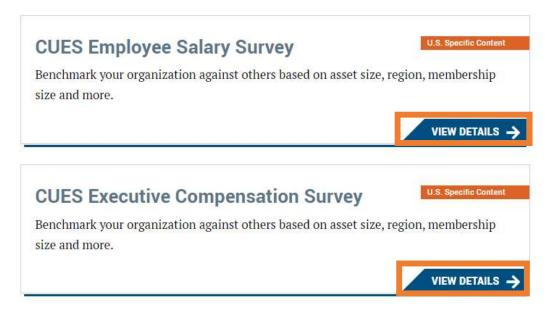
1. Once you are logged in to cues.org, you'll be in the myCUES Dashboard. Scroll to the 'Benefits' section, and click 'All Member Benefits'.



2. Next, click the dot to navigate to the second page. Then, click 'Access' on the CUES Compensation Surveys tile.



3. Select 'View Details' for the survey you'd like to access.



4. Once on the survey page, click 'Run Reports' on the left-hand side of the screen.



5. The survey portal will now open. Follow the on-screen instructions to run the reports.

Executive Compensation Survey

Welcome to the 2021 CUES Executive Compensation Survey results portal. To assist you, there are several reporting options available. A description of each section of the site can be viewed by hovering over the icons below. For assistance with the reports or data, contact CUES at 800.252.2664 x332 or surveysupport@cues.org.





Reports









Historical Data

Planning Summary Reports

Help & Resources

PO Box 14167 Madison, WI 53708

Email: surveysupport@cues.org | Phone: 866.508.0744